# **CD PROBE**

# <u>Cervical Dystonia Patient Registry for Observation of BOTOX®</u> Efficacy **CD Impact on Quality of Life and Patient-Reported Outcome**

Matthias Kurth<sup>1</sup>, Charles Adler<sup>2</sup>, Cynthia Comella<sup>3</sup>, David Charles<sup>4</sup>, Joseph Jankovic<sup>5</sup>, Mark Stacy<sup>6</sup>, Mitchell Brin<sup>1,7</sup>, Lee Ming Boo<sup>1</sup>, for The CD PROBE Study Group

<sup>1</sup>Allergan Inc., CA; <sup>2</sup>Mayo Clinic Arizona, AZ; <sup>3</sup>Rush University Medical Center, IL; <sup>4</sup>Vanderbilt University Medical Center, TN; <sup>5</sup>Baylor College of Medicine, TX; <sup>6</sup>Duke University Medical Center, NC; <sup>7</sup>University of California, Irvine, CA

# Background

- Cervical dystonia (CD), also referred to as spasmodic torticollis, is one of the most common forms of adult-onset focal dystonia.
- Treatment of CD with injections of botulinum toxin has become the standard of care to provide relief from the abnormal head position and pain.1
- OnabotulinumtoxinA (BOTOX®, Allergan Inc.) was the first botulinum toxin formulation approved in the United States (1989); in 2000 it was approved for treatment of CD.<sup>2</sup>
- After 2 decades of experience, many unanswered questions remain about CD, such as how best to treat this chronic, disabling neurological condition.

# Objective

This presentation is an interim report on impact of onabotulinumtoxinA on quality of life and subject-reported outcomes after 2 injection cycles.

### Methods

- Multi-center, prospective, observational study.
- Phone interviews completed 4-6 weeks after onabotulinumtoxinA Injections 1 (Peak 1) and 2 (Peak 2).
- Patient-reported Pain Numerical Rating Scale (NRS), Patient Global Impression of Change (PGIC), and Cervical Dystonia Impact Profile (CDIP-58).

# Subjects

- 373 subjects have enrolled as of April 21, 2010.
  - Inclusion criteria:
  - 1. Diagnosis of CD and deemed by the physician to be a candidate for onabotulinumtoxinA therapy.
  - Subject criteria:
    - a) New to principle physician's practice
    - b) New to botulinum toxin therapy
    - c) If previously participated in a botulinum toxin clinical trial, must not have received botulinum toxin for ≥16 weeks and the last injection received must have been directed by the clinical trial protocol.
    - d) May be included if they meet criteria A only, B only, or C only.
  - 3. Provide informed consent and written authorization for use and release of health and research observational study information (as applicable).
  - 4. Ability to follow study instructions and complete required study activities.
- Exclusion criteria:
  - 1. Subjects planning elective surgery during the observational study period.
  - 2. Females who are pregnant, nursing, or planning a pregnancy.
  - History of poor cooperation or noncompliance with medical treatment.
  - Any condition or situation which, in the physician's opinion, places the subject at significant risk, could confound the registry data, or may interfere with the subject's participation, such as unstable medical conditions.

# Results

- The number of subjects who have received 1 or 2 injections are as follows: 1 injection: 366
  - 2 injections: 201
- The mean (SD) time between Injection 1 and 2 is 99.6 (18.0) days.
- Torticollis and laterocollis were the predominant CD components at baseline (Figure 1).

### Figure 1. Predominant CD Component at Baseline

#### Table 2. Correlation of CDIP-58 and Physician-Rated CD Severity

CDIP-58 subscales	Mild (n=156)	Moderate (n=175)	Severe (n=35)
Head and Neck*	61.6 ± 16.4	72.5 ± 19.3	84.5 ± 15.5
Pain and Discomfort	70.3 ± 22.6	$69.5 \pm 23.0$	73.0 ± 21.0
Upper Limb Activities*	47.1 ± 21.5	$53.6 \pm 22.4$	64.1 ± 25.4
Walking*	37.4 ± 21.5	47.1 ± 24.9	58.3 ± 27.2
Sleep	57.2 ± 26.0	56.3 ± 28.1	$63.0 \pm 26.7$
Annoyance*	52.5 ± 21.3	59.8 ± 20.6	66.3 ± 22.0
Mood*	44.7 ± 20.7	50.5 ± 22.1	54.7 ± 25.0
Psychosocial*	43.0 ± 21.6	54.2 ± 22.0	$67.5 \pm 24.0$

Data presented as mean ± SD. Each subscale is scaled to a maximum of 100.

ANOVA = analysis of variance; CD = cervical dystonia; CDIP-58 = Cervical Dystonia Impact Profile; SD = standard devia-tion. \* p<0.0005 (p-values by ANOVA F-test)

Physician-rated CD severity correlated with the Toronto Western Spasmodic Torticollis Rating Scale (TWSTRS) total and the following TWSTRS domains at baseline (Table 3): Severity

Disability

#### Table 3. Correlation of TWSTRS and Physician-Rated CD Severity

TWSTRS	Mild	Moderate	Severe
	(n=157)	(n=174)	(n=35)
Total*	31.6 ± 11.7	41.9 ± 11.9	51.1 ±13.7
Severity*	$13.5 \pm 4.5$	$18.9 \pm 4.3$	$23.5 \pm 5.0$
Disability*	8.0 ± 5.7	11.9 ± 6.3	16.5 ± 6.8
Pain	10.2 ± 5.2	11.0 ± 5.0	11.1 ± 5.7

Data presented as mean ± SD

Maximum scores: Severity=35, Disability=30, Pain=20, Total=85.

ANOVA = analysis of variance; CD = cervical dystonia; SD = standard deviation; TWSTRS = Toronto Western Spasmodic Torticollis Rating Scale.

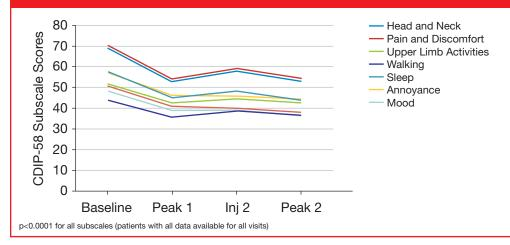
p<0.0001 (p-values by ANOVA F-test)

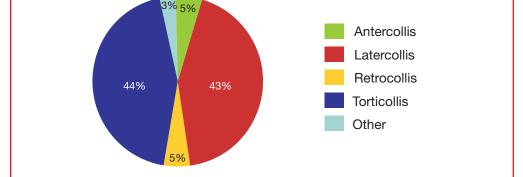
PGIC and all CDIP-58 subscales continued to improve over 2 treatment cycles (Table 4, Figure 3)

#### Table 4. Patient-Rated Global Impression of Change

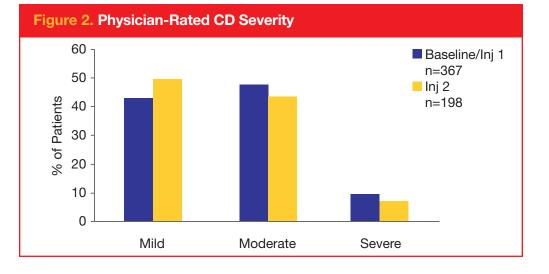
PGIC	Peak 1 (n=322)	lnj 2 (n=199)	Peak 2 (n=164)
Very much improved	12.7	13.1	17.7
Much improved	31.7	34.7	31.7
Minimally improved	32.6	34.7	36.0
No change	13.4	14.1	10.4
Minimally worse	4.7	3.5	1.8
Much worse	3.4	0	1.8
Very much worse	1.6	0	0.6

#### Figure 3. CDIP-58





The majority of CD symptoms were rated by the physician to be moderate in severity at baseline and mild at Injection 2 (Figure 2).



#### Table 1. Baseline demographics

Subjects enrolled as of April 21, 2010 <sup>a</sup>	N=373
Female (%)	291 (78.4)
Male (%)	80 (21.6)
Caucasian (%)	350 (94.3)
Age, yrs	57.5 ± 14.7 (20–90)
Height, median inch, IQR	65 (63–68)
Weight, median lbs, IQR	156 (132–180)
BMI, median M <sup>2</sup> , IQR	25.6 (23–29)
Age at symptoms onset, yrs	48.4 ± 16.5 (0-89)
Time from symptom onset to CD diagnosis, yrs	5.4 ± 8.7 (0-53)
Time to CD treatment after diagnosis, yrs	$1.0 \pm 3.4 (0-31)$
TWSTRS <sup>b</sup> Total (range)	38.3 ± 13.6 (4–77)
Severity (range)	$17.0 \pm 5.4 (2-32)$
Disability (range)	10.6 ± 6.6 (0–30)
Pain (range)	10.6 ± 5.2 (0–20)

<sup>a</sup>N for each baseline variables may vary due to missing data. <sup>b</sup> Maximum scores: Severity=35, Disability=30, Pain=20, Total=85.

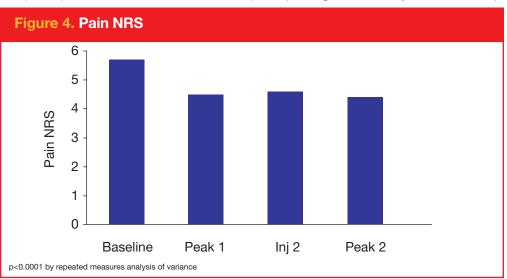
Data presented as mean ± SD (range) unless otherwise specified.

BMI = body mass index; CD = cervical dystonia; IQR: Inter-quartile range; TWSTRS = Toronto Western Spasmodic Torticollis Rating Scale

Physician-rated CD severity correlated with CDIP-58 on the following subscales at baseline (Table 2):

- Head and neck
- Upper limb activities
- Walking
- Annoyance
- Mood
- Psychosocial

- 90.4% of subjects reported some pain due to CD at baseline.
- For subjects who reported pain at baseline and where data are available:
- Pain NRS continued to decrease from baseline to Peak 2 after 2 onabotulinumtoxinA injections (Figure 4).
- The median days to pain relief reported by subjects were 7 days (range 4-10) after first injection and 6 days (range 4-10) after second injection.
- The correlations between Pain NRS-TWSTRS Pain (r=0.77), Pain NRS-CDIP-58 Pain (r=0.55), and TWSTRS Pain-CDIP-58 Pain (r=0.63) are high at baseline (p<0.0001 for all 3).



## Conclusions

- Subjects treated with repeated onabotulinumtoxinA injections for CD reported sustained reduction in neck pain and improvement in quality of life as measured by CDIP-58
- A majority of subjects reported CD conditions improved as assessed by PGIC after 2 onabotulinumtoxinA injections.
- Physician-rated CD severity correlated with most CDIP-58 subscales and TWSTRS domains.
- Patterns of response will become more apparent as additional patients enter this large study.

## References

1. Simpson DM, et al. Therapeutics and Technology Assessment Subcommittee of the American Academy of Neurology. Assessment: Botulinum neurotoxin for the treatment of movement disorders (an evidence-based review): report of the Therapeutics and Technology Asses ment Subcom a Bortoxia To a fact that a carding of Neurology. Neurology 2008;70:1699-706.
 BOTOX® Prescribing Information. Allergan Inc. 2010.

# **CD PROBE Study Group**

Lefko Aftonomos, CA; Pinky Agarwal, WA; Fahd Amjad, DC; Angela Applebee, VT; Kristin Appleby, DC; Richard Barbano, NY; Peter Barbour, PA; Jay Bhatt, IN; Kevin Biglan, NY; David Bowers, TN; James Boyd, VT; Allison Brashear, NC; Mary Caire, TX; Barbara Changizi, NY; Mahan Chehre Jay Bhatt, IN; Kevin Biglan, NY; David Bowers, TN; James Boyd, VT; Allison Brashear, NC; Mary Caire, TX; Barbara Changizi, NY; Mahan Chehre-nama, VA; Shipa Chitnis, TX; Paul Cullis, M; Lisa Davidson, MN: Thomas Davis, TN; J Antonelle De Marcaida, CT; Christina Drafta, NY; Richard Dubinsky, KS; Jeffrey Esper, PA; Virgilio Evidente, AZ; Grace Forde, NY; Timothy Fries, VT; Ramon Gil, FL; John Goudreau, MI; David Greeley, WA; Alida Griffith, WA; Gregory Hanes, FL; Robert Hauser, FL; Venessa Hinson, SC; Patrick Hogan, WA; Tomas Holmlund, NY; Stuart Isaacson, FL; Bah-man Jabbari, CT; Paul Jett, TN; Daniel Kremens, PA; Peter LeWitt, MI; Julie Leegwater-Kim, MA; Taose-Wei Liang, PA; Steven Lo, DC; Duarte Machado, CT; Anthony May, PA; Emilio Melchionna, MA; Stephen McGuire, TX; Tamara Miller, CO; Eric Molho, NY; Fatta Nahab, FL; Srinivas Nala-machu, KS; Anthony Nicholas, AL; Suneetha Nuthalapaty, TN; Padraig O'Suilleabhain, TX; William Ondo, TX; Fernando Pagan, DC; Atul Patel, KS; Diana Pollock, FL; Ben Renfroe, FL; Diana Richardson, CT; Tarya Simuni, IL; Carlos Singer, FL; Michael Sorrell, MA; Natividad Stover, AL; Thyagarajan Subargenze, PA; Willign Sunter, La, David Suvano, CA: Mischo Tangiti, NY; Matia Tuder, OH; Margaret Tilting, ML; Gravera Tarba, ML; Williamo, CA; CH; Ben, NH; Pichaed Taceb, MA; Subargenzing, PA; William Sunter, La, David Suvano, CA: Margaret, Tilty, Matia Tangaret, Tilty, William Ondo, TX; Fartanda Care, Hu; Hivingan, CA: Sunter, DA; Margaret, Tilty, Natividad Stover, AL; Thyagarajan Subramanian, PA; William Sunter, FL; David Swope, CA; Michele Tagliati, NY; Martin Taylor, OH; Margaret Tilton, NH; Richard Trosch, MI; Winona Tse, NY; Miodrag Velickovic, NY; Maureen Watts, TX; Cindy Zadikoff, IL; Lin Zhang, CA; Chong-Hao Zhao, CA.

Presented at the 14th International Congress of the Parkinson's Disease and Movement Disorders, June 13–17, 2010; Buenos Aires, Argentina

- Disclosure: Study supported by Allergan Inc.
  Dr Jankovic has received compensation for consulting services from Allergan Inc., Bioavail, Michael J Fox Foundation for Parkinson Research, Merz Pharmaceuticals, Lundbeck Inc., and Teva Pharmaceuticals USA; he has also received compensation from Medlink Neurology for serving as a journal editor, associated editor, or member of an editorial advisory board. In addition, Dr Jankovic has received research support from Allergan Inc., Boehringer-Ingelheim Inc., Creegene Inc., Chiltern International, Impax Pharmaceuticals, Ipsen Limited, Medtronic, Merz Pharmaceuticals, St. Jude Medical, and Teva Pharmaceuticals USA.
  Dr Adler has received consulting fees from Allergan Inc., GlaxoSmithKline, Ipsen Limited, and Merck Serono; he has also received research grants from Allergan Inc.

 b) To Charles receives consuming less norm Allergan Inc., data Serving, and view Serving, ne risk also received research grants (norm Allergan Inc.)
 b) To Charles receives personal compensation from Allergan Inc. and Medtronic for speaking, consulting, or serving on scientific advisory boards; Vanderbilt
 b) To Comella has served as a consultant for Merz Pharmaceuticals, Valeant, Cephalon, Allergan Inc., UCB, Eisai, Boehringer-Ingelheim Inc., and Jesen Limited, Boehringer-Ingelheim Inc., Merz Pharmaceuticals, Parkinson
 b) To Comella has served as a consultant for Merz Pharmaceuticals, Valeant, Cephalon, Allergan Inc., UCB, Eisai, Boehringer-Ingelheim Inc., and Ipsen Limited; she has received research grants from Allergan Inc., Ipsen Limited, Boehringer-Ingelheim Inc., Merz Pharmaceuticals, Parkinson
 b) To Stacy has received compensation from Allergan Inc., Boehringer-Ingelheim Inc., General Electric, Novartis, Osmotica Pharmaceutical, Synosia Therapeutics, GlaxoSmithKline, Teva Pharmaceuticals USA, Biogen, and Neurologix Inc for consulting, speaker bureau or serving on safety monitoring boards; he re-parison encerted new metation. Consulting Device Device Compensation from Allergan Inc., Boehringer-Ingelheim Inc., General Electric, Novartis, Osmotica Pharmaceutical, Synosia Therapeutics, GlaxoSmithKline, Teva Pharmaceuticals USA, Biogen, and Neurologix Inc for consulting, speaker bureau or serving on safety monitoring boards; he re-parison encerted on the served for Merzeita Checking Pharmaceutical Checking Pharmaceuticals Checking Pharmaceuticals Checking Pharmaceuticals USA, Biogen, and Neurologix Inc for consulting, speaker bureau or serving on safety monitoring boards; he re-parison encerted on the served for Merzeita Checking Pharmaceutical Subjection Checking Pharmace eives research support from Novartis, Schering-Plough, Parkinson Study Group, Ceregene and IMPAX

Dr Kurth receives personal compensation from Allergan Inc. for consulting services.
 Dr Brin and Dr Boo are employees of Allergan Inc. Dr Brin receives stock and stock options from Allergan Inc.